

Power Tower

Ultra-Portable Aerial Work Platform

Power Tower features:

- Safe, practical aerial work platform
- Fully enclosed personnel basket
- Reaches work heights up to 26'
- 4 swivel castors allow for 360° turning radius
- Ultra portable less than 310 lbs
- Quick, one-person loading and unloading
- Fits through 30" doorways











 Our drill-drive technology includes a gearbox with brake and overload clutch for added safety.

 Adding, removing and stowing mast sections takes only seconds. Mast sections are conveniently stowed alongside the platform.
 Dual access basket allows entry and exit from two sides. The platform easily removes for transportation.

Specially designed coupler system allows for quick and easy attachment of sections. Lock levers prohibit the advancement of the platform unless they are securely locked in place.

 Transport the Power Tower with any vehicle equipped with a 2" receiver hitch. Load and unload in under 15 seconds. No ropes, chains or straps required.

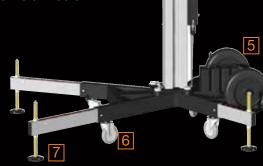
Flat free transport tires make for easy transport across rugged or smooth terrain.

Four non-marking, locking castor wheels make maneuvering the Power Tower easy.

7. Easy, adjustable outrigger pads fit in tight spaces and are gentle on floors.



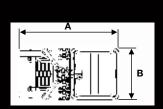


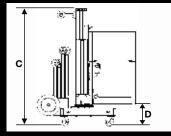


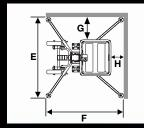
	ANSI A92.3	CSA B354.1-11	ANSI A92.4	CSA B354.1-04
	1100	11000	DI 00	DI coo
				PL60C
ity	350 lbs (159 kg)		350 lbs (159 kg)	350 lbs (159 kg)
				0 m/s (Indoor Use)
	AC or DC Drill	AC or DC Drill	AC or DC Drill	AC or DC Drill
ll Force	52.5 lbs (234 N)	52.5 lbs (234 N)	52.5 lbs (234 N)	52.5 lbs (234 N)
t	278 lbs (126 kg)	278 lbs (126 kg)	310 lbs (141 kg)	310 lbs (141 kg)
Caster Diameter	5 in (127 mm)	5 in (127 mm)	5 in (127 mm)	5 in (127 mm)
. x W)	26 in x 30 in (660 mm x 762 mm)	26 in x 30 in (660 mm x 762 mm)	26 in x 30 in (660 mm x 762 mm)	26 in x 30 in (660 mm x 762 mm)
eight	20.7 lbs (9.4 kg)	20.7 lbs (9.4 kg)	28.5 lbs (12.9 kg)	28.5 lbs (12.9 kg)
Weight	7.8 lbs (3.6 kg)	7.8 lbs (3.6 kg)	9.3 lbs (4.2 kg)	9.3 lbs (4.2 kg)
Weight	10.3 lbs (4.7 kg)	10.3 lbs (4.7 kg)	10.6 lbs (4.8 kg)	10.6 lbs (4.8 kg)
ort Wheels	12 in x 3.5 in (305 mm x 89 mm)	12 in x 3.5 in (305 mm x 89 mm)	12 in x 3.5 in (305 mm x 89 mm)	12 in x 3.5 in (305 mm x 89 mm)
	Worm Drive with Integrated Drive Gear & Brake		Worm Drive with Integrated Drive Gear & Brake	
	53 in (1346 mm)	53 in (1346 mm)	53.4 in (1356 mm)	53.4 in (1356 mm)
_	30 in (762 mm)	30 in (762 mm)	30 in (762 mm)	30 in (762 mm)
	56.6 in (1741 mm)	56.6 in (1741 mm)	56.6 in (1741 mm)	56.6 in (1741 mm)
rm Height	12.9 in (329 mm)	12.9 in (329 mm)	12.9 in (329 mm)	12.9 in (329 mm)
rint Width	52.1 in (1324 mm)	52.1 in (1324 mm)	67.1 in (1705 mm)	67.1 in (1705 mm)
rint Length	58.9 (1496 mm)	58.9 (1496 mm) 1683 mm	64.4 (1635 mm)	64.4 (1635 mm)
Vall Side	11 in (281 mm)	11 in (281 mm)	18.5 in (471 mm)	18.5 in (471 mm)
Vall Front	12.3 in (314 mm)	12.3 in (314 mm)	10.3 in (261 mm)	10.3 in (261 mm)
eight	16.3 ft (5.0 m)	16.3 ft (5.0 m)	21.7 ft (6.60 m)	21.7 ft (6.60 m)
			19.5 ft (5.94 m)	19.5 ft (5.94 m)
ing Height*	20.3 ft (6.19 m)	20.3 ft (6.19 m)	25.5 ft (7.77 m)	25.5 ft (7.77 m)
	orm Height rint Width rint Length Vall Side Vall Front eight orm Height	S M20 ity 350 lbs (159 kg) AC or DC Drill AI Force 52.5 lbs (234 N) t 278 lbs (126 kg) Caster Diameter 5 in (127 mm) . x W) 26 in x 30 in (660 mm x 762 mm) eight 20.7 lbs (9.4 kg) Weight 7.8 lbs (3.6 kg) Weight 10.3 lbs (4.7 kg) oort Wheels 12 in x 3.5 in (305 mm x 89 mm) Worm Drive with Integrated Drive 53 in (1346 mm) 30 in (762 mm) 56.6 in (1741 mm) 12.9 in (329 mm) rint Width 52.1 in (1324 mm) rint Length 58.9 (1496 mm) Vall Side 11 in (281 mm) Vall Front 12.3 in (314 mm) eight 16.3 ft (5.0 m) orm Height 14.3 ft (4.34 m)	M20C 350 lbs (159 kg) 350 lbs (1 Person + Payload) 0 m/s (Indoor Use) AC or DC Drill AC or DC Drill AC or DC Drill 52.5 lbs (234 N) 52.5 lbs (234 N) 52.5 lbs (234 N) 52.5 lbs (234 N) 52.5 lbs (126 kg) 278 lbs (126 kg) 26 in x 30 in (660 mm x 762 mm) 26 in x 30 in (660 mm x 762 mm) 26 in x 30 in (660 mm x 762 mm) 26 in x 30 in (660 mm x 762 mm) 20.7 lbs (9.4 kg) 20.7 lbs (9.4 kg) 20.7 lbs (9.4 kg) 47.8 lbs (3.6 kg) 7.8 lbs	S M20 M20C PL60

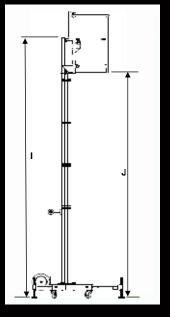
^{*} Maximum Platform Plus 2m











MORE SAFETY SOLUTIONS:







Loading Dock Bumpers



Wheel Chock Safety Systems



Portable Safety Zone



Toll-Free Phone: 1-866-828-6737
Toll-Free Fax: 1-844-899-0088

ironguardsafety.com info@ironguardsafety.com

Many IronGuard Safety Products are trademarked and covered by U.S. or international patents. Products may change without prior notice.