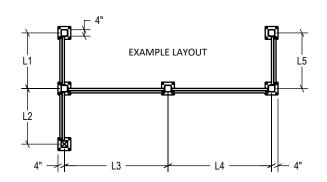
# **GUARDRAIL SYSTEM PLANNING**

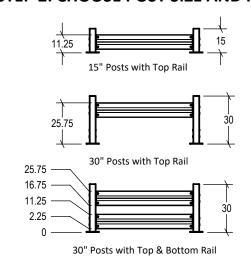
### **STEP 1: DETERMINE FLOOR LAYOUT**

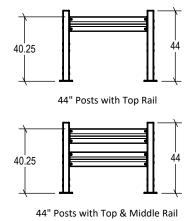
SKETCH LAYOUT IN PLAN VIEW WITH POST LOCATIONS AND RAIL SPACING

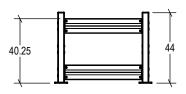


CENTER TO CENTER OF POST (L) = GUARDRAIL LENGTH + 4" OUTSIDE DIMENSION OF POST BASE = 4"

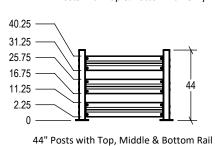
### STEP 2: CHOOSE POST SIZE AND RAIL CONFIGURATION



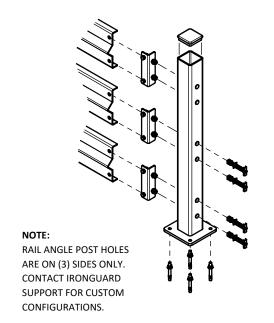




44" Posts with Top & Bottom Rail Only



#### **STEP 3: UNDERSTAND ASSEMBLY**



## **STEP 4: ORDER COMPONENTS**

| QTY | COMPONENT PART # |           |  |
|-----|------------------|-----------|--|
|     | POSTS            |           |  |
|     | 60-7500-A        |           |  |
|     | 30" HIGH         | 60-7502-A |  |
|     | 44" HIGH         | 60-7504-A |  |
|     | SPECIAL NOTES    | S         |  |
|     |                  |           |  |
|     |                  |           |  |
|     |                  |           |  |
|     |                  |           |  |
|     |                  |           |  |
|     |                  |           |  |
|     |                  |           |  |
|     |                  |           |  |
|     |                  |           |  |

| ~                   |           |           |  |  |
|---------------------|-----------|-----------|--|--|
|                     | TOP RAILS |           |  |  |
|                     | 48" WIDE  | 60-7506-A |  |  |
|                     | 72" WIDE  | 60-7508-A |  |  |
|                     | 96" WIDE  | 60-7510-A |  |  |
|                     | 120" WIDE | 60-7512-A |  |  |
| MIDDLE/BOTTOM RAILS |           |           |  |  |
|                     | 48" WIDE  | 60-7580-A |  |  |
|                     | 72" WIDE  | 60-7582-A |  |  |
|                     | 96" WIDE  | 60-7584-A |  |  |
|                     | 120" WIDE | 60-7586-A |  |  |
|                     |           |           |  |  |
|                     |           |           |  |  |
|                     |           |           |  |  |
|                     |           |           |  |  |

QTY COMPONENT PART#

| DRAWN BY:   | DATE:      |  |
|-------------|------------|--|
| TCHUNG      | 2017-03-28 |  |
| CHECKED BY: | DATE:      |  |

THE INFORMATION CONTAINED IN THIS DRAWING IS THE SOLE PROPERTY OF IRONGUARD SAFETY PRODUCTS ANY REPRODUCTION IN PART OR AS A WHOLE IS PROHIBITED.



SIZE:







DESCRIPTION:

## **GUARDRAIL SYSTEM PLANNING**

| SCALE: | SHEETS: | DRAWING NUMBER:      |
|--------|---------|----------------------|
| 1:60   | 1 of 1  | 1618-Customer Sheet1 |

REV: Α